

Объединенный институт ядерных исследований дубна

A 15

E1-88-250

MEASUREMENT OF THE TENSOR ANALYZING POWER FOR THE ${}^{12}C(d,p)$ REACTION AT P_d=9.1 GeV/c AND ZERO ANGLE PROTON EMISSION

Submitted to "Письма в ЖЭТФ"

V.G.Ableev, S.V.Dshemuchadze, S.V.Fedukov, V.V.Fimushkin, A.D.Kirillov, A.P.Kobushkin¹, V.I.Kotov, B.Kuehn², P.K.Manyakov, V.A.Monchinsky, B.Naumann, L.Naumann, W.Neubert², A.A.Nomofilov, S.A.Novikov, L.Penchev, J.K.Pilipenko, N.M.Piskunov, P.A.Rukoyatkin, V.I.Sharov, I.M.Sitnik, E.A.Strokovsky, L.N.Strunov, A.L.Svetov, L.Vizireva³, V.I.Volkov, S.A.Zaporozhets

We have reported some results of break-up experiments performed at the Dubna synchrophasotron. Relativistic deuterons, ³He and ⁴He were directed into hydrogen and/or nuclear targets, and the fragments were detected at a zero angle in the ALPHA spectrometer $^{1-3'}$.

Information on the nucleon momentum distribution in light nuclei up to $k = 1 \text{ GeV/c}^4$ was obtained, and a cross section enhancement in the hard momentum region k > 0.2 GeV/c was found in comparison with theoretical NN-potential model predictions (Paris-potential, etc.). This fact is supported by other similar deuteron fragmentation experiments at BERKELEY for lower energies and at Dubna ^{/4/}, where the proton is knocked out from the deuteron in a hard collision, light nuclei electrodisintegration reactions and the pd-backscattering process (see ref.^{/2/} and references therein). The necessity of similar experiments with polarized deuterons is discussed, for example, in ref.^{/13/}.

In the present paper we report the results of measurements of the tensor analyzing power for the ${}^{12}C(d,p)$ reaction with the proton emission angle $\theta_{lab} = 0.4^{\circ}$ at a deuteron momentum, p_d , of 9.1 GeV/c. Preliminary results have been presented at several conferences ${}^{/2,5/}$.

In our case eq.(1) shows the T_{20} -dependence on the differential cross sections of aligned and unaligned deuteron fragmentation:


$$T_{20} = 2 \frac{1 - \vec{\sigma} / \sigma}{\rho_{00}}, \qquad (1)$$

where ρ_{on} is the alignment of the primary beam given in eq.(2)

$$\rho_{20} = \frac{1}{\sqrt{2}} \frac{N_{+} + N_{-} - 2N_{0}}{N_{+} + N_{-} + N_{0}}, \qquad (2)$$

where N₁, N₂ and N₀ are the numbers of deuterons populating the magnetic substates $m_d = (+1, -1, 0)^{77/2}$.

*k is the relativistic internal momentum of the bound system of two particles (see ref. $^{2/}$).



1

¹Institute of Theoretical Physics, Kiev, USSR ²ZfK Rossendorf, Dresden, GDR ³HCTI, Sofia, Bulgaria

Several modes of polarized deuterons are emitted by the ion source POLARIS '⁶'. Only vector polarized deuterons are created in the POLARIS regime (I) Regime (II) gives a combination of vector and tensor polarizations. The table demonstrates how the polarization of consecutive beam cycles (the cycle duration is 400 ms) is changed in both ion source regimes.

Table

POLARIS regime	consecutive accel. cycle	cross section	polarization	(max. value)
		beccron	vector ρ_{10}	tensor ₂₀
	1	σ	0	0
(1)	2	$\vec{\sigma}$ (+)	+ 2/ √6	0
	3	$\vec{\sigma}$ (-)	-2/√6	0
(11)	1	σ	0	0
	2	σ(+)	+1/√6	$+1/\sqrt{2}$
	3	σ(-)	$+1/\sqrt{6}$	$-1/\sqrt{2}$

The averaged beam intensity reached $\sim 5 \cdot 10^8$ particles per cycle and did not depend on the polarization mode.

The beam tensor and vector polarizations were estimated by measuring the elastic forward scattering reaction p(d,d)p at a beam momentum, p_d , of 3 GeV/c. The averaged transfer momentum squared depends on beam emittance, and the polarimeter acceptance amounts to $\langle -t \rangle = 0.143$ (GeV/c)². This calibration reaction was investigated by the SATURNE and ARGONNE groups^{/8}. The analyzing powers A_y and A_{yy} are known with a statistical uncertainty of 0.03. The beam polarization values of ρ_{10} and ρ_{20} are estimated using eqs.(3) and (4):

$$\rho_{10}(\pm) = \sqrt{\frac{2}{3}} \frac{1}{A_y} (\vec{\sigma}(\pm) / \sigma - 1) , \qquad (3)$$

$$\rho_{20}(\pm) = \frac{\sqrt{2}}{A_{yy} + A_y} (\sigma(\pm) / \sigma - 1) .$$
 (4)

The best accuracy in regime (II) was achieved for the following parameter combination which does not depend on the vector part of eq.(4) providing $|\rho_{20}(+)| \approx |\rho_{20}(-)|$:

$$\rho = \langle \rho \rangle \pm \epsilon = (\rho_{20}(+) - \rho_{20}(-)) = 0.45 \pm 0.06 .$$
(5)

To verify the absence of depolarization effects in the synchrophasotron⁹, the vector polarizations for two different acceleration modes were compared. In the first run the beam was continually accelerated up to 3 GeV/c, and in the second run the beam momentum reached 9.1 GeV/c and then the beam was decelerated to 3 GeV/c. The depolarization effect was found to be 0.04 \pm 0.02.

The deuteron fragmentation was investigated with the ALPHA spectrometer. The statistics was collected for a series of measurements in the momentum intervals $|(p - p_0)/p| \leq 0.07$, where p_0 varied from 4.4 to 6.6 GeV/c. There were ~3.10⁴ events in each run. A larger number of runs was performed at a momentum, p_0 , of 5.7 GeV/c to estimate the drift of the beam polarization. The drift of the polarization was smaller than the statistical error level.

Figure 1a shows the ratios of the cross sections at different polarization states (+, -, 0) versus the proton momentum q in the deuteron rest frame.

The following ratio between plus and minus tensor polarizations was obtained in a complex fit for the cross section ratios $\sigma(+)/\sigma$ and $\sigma(-)/\sigma$:

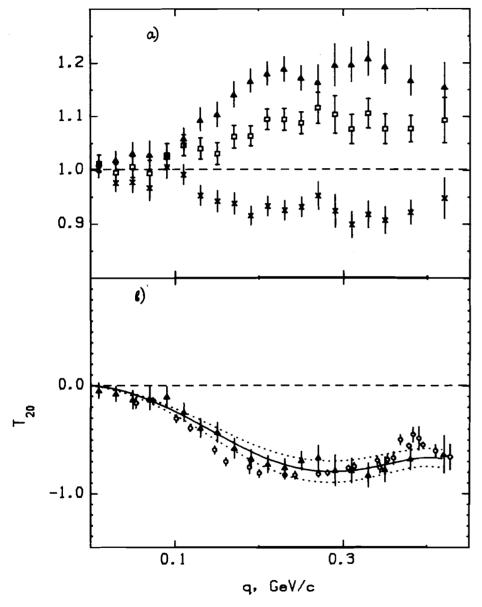
$$\rho_{20}(-)/\rho_{20}(+) = (-1.02 \pm 0.09) . \tag{6}$$

The ratio $\sigma(+)/\sigma(-)$ is the most sensitive one to extract T_{20} as shown in fig.la. Formula (1) can be reduced with a precision of 10^{-3} to approximate eq.(7):

$$\ln[\sigma(+)/\sigma(-)] = -\frac{1}{2} \rho T_{20}, \text{ if } |\rho_{20}(-)| \simeq |\rho_{20}(+)|.$$
(7)

The measured values in fig.1 are presented only with statistical errors. A main contribution to the systematic error is made by an inaccuracy of the polarization value. Its effect is shown as follows. The solid line is a data fit by a fifth order polynomial:

$$F(q) = \sum_{n=1}^{5} A_{n} \cdot q^{n}, \quad A_{n} = (-1.24; -7.94; -99.3; 593; -754).$$
(8)



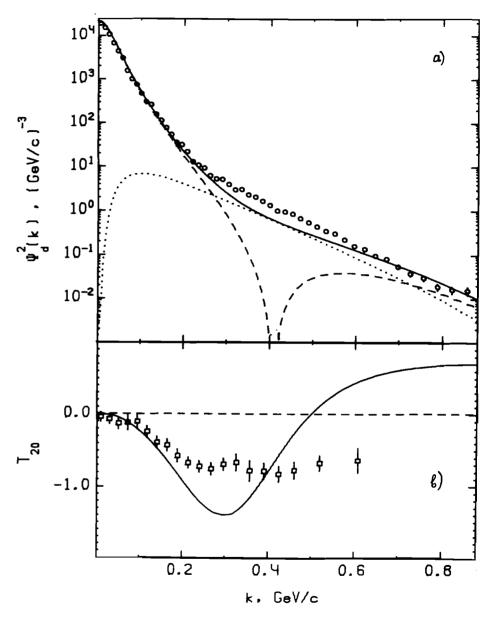


Fig.1. a) The cross section ratios versus the proton momentum **q** in the deuteron rest frame; $\Box - \sigma(+)/\sigma$, $\times -\sigma(-)/\sigma$, $-\sigma(+)/\sigma(-)$. b) The experimentally obtained tensor analyzing power T_{20} of the ¹²C(d,p) reaction versus **q**; $\blacktriangle -$ DUBNA (our data), $\circ -$ SACLAY (ref.^{/12/}), solid and dotted lines - see the text.

Fig.2. a) The NMDD versus the interval momentum k; solid line $-\psi_d^2(\mathbf{k})$, dashed line $-u^2(\mathbf{k})$, dotted line $-w^2(\mathbf{k})$, o - DUBNA (our data). b) The tensor analyzing power \mathbf{T}_{20} versus k; \Box - DUBNA (our data), solid line - impulse approximation for the Paris NN - potential.

The polynomials

$$\mathbf{F}_{\pm \epsilon} \left(\mathbf{q} \right) = -\frac{\langle \boldsymbol{\rho} \rangle \pm \epsilon}{\langle \boldsymbol{\rho} \rangle} \mathbf{F}(\mathbf{q}) \tag{9}$$

are presented in fig.1b by the dotted lines and give the best fit of the data if the value of $\langle \rho \rangle \pm \epsilon$ is used in eq.(7) instead of $\langle \rho \rangle$.

The analyzing power T_{20} and the nucleon momentum distribution in the deuteron extracted from our data on the p(d,p) reaction ^{/2/} versus the internal momentum k are shown in fig.2. The expressions for the connection of the momenta k and q and $\psi_d^2(\mathbf{k})$ as a function of the differential cross section are given in detail in refs.^{/2.3/}. The solid lines represent the NMDD and T_{20} (k) in the impulse approximation:

$$T_{20}(k) = \frac{1}{2} w(k) - \frac{2\sqrt{2}u(k) - w(k)}{u^2(k) + w^2(k)}$$
(10)

calculated with the Paris NN-potential. Here u(k) and w(k) are the S and D waves of the radial part of the deuteron wave function $\psi_d^2(\mathbf{k})$.

In realistic NN-potentials u(k) crosses zero at $k = k_1 < < 0.4$ GeV/c. From eq.(10) it follows that the analyzing power reaches a theoretical minimum $T_{20} = -\sqrt{2}$ for $k < k_1$. The experimentally obtained T_{20} does not reach this minimum. This fact can be interpreted by the following hypotheses:

- The wave function u(k) has a positive value over the whole momentum range. Such a behaviour is allowed by the deuteron model with quark degrees of freedom/10/. But it is impossible to describe satisfactorily the differential cross section and the tensor analyzing power together using this model.

- The T_{20} -dependence is not in agreement with the compilation using eq.(10). This means that final state interactions and so an can be important. However, the unimportance of the final state interaction is supported by the coincidence between our data and the break-up data from SACLAY ^{/12/} at essentially lower energy.

A qualitative agreement has been found between our data and the theoretical predictions of ref.^{/11/}, where T₂₀ is lower than zero over the whole momentum range. More detailed information to create a more adequate deuteron model or/and to calculate more exactly the dependence between the measured cross section and the deuteron wave function can be obtained by an experiment measuring spin trasnfer from the deuteron to the proton-fragment in the deuteron break-up reaction.

ACKNOWLEDGEMENT

The authors are grateful to the Directorate of the Laboratory of High Energies and the Staffs of the Laboratory Divisions for supporting the experiment, Prof. I.A.Savin for helpful discussions in preparing the text and Mrs. S.P.Motina and Mrs. R.N.Petrova for their assistance when performing this work.

REFERENCES

- Ableev V.G. et al. Nucl. Phys., 1983, A393, p.491; 1983, A411, p.541; JETP Lett., 1983, 37, p.233.
- Zaporozhets S.A. et al. In: Proc. VIII Intern. Seminar on High Energy Physics, JINR, D1,2-86-668, Dubna, 1986, v.1, p.341.
 Ableev V.G. et al. In: Proc. Few Body and Quark-Hadronic

Ableev V.G. et al. In: Proc. Few Body and Quark-Hadronic Systems, JINR, D4-87-692, 1987, p.140.

- 3. Ableev V.G. et al. JETP Lett., 1987, 45, p.596.
- 4. Azhgirei L.S. et al. Yad.Fiz., 1987, 46, p.1134.
- 5. Nauman B. et al. In: Proc. VII Intern. Symposium on High Energy Spin Physics, Protvino, 1986, v.2, p.111.
- 6. Belushkina A.A. et al. ibid., p.215.
- 7. Haeberli W. Ann. Rev. of Nucl. Sci., 1967, 17, p.373.
- 8. Arvieux J.et al. Nucl. Phys., 1984, A431, p.613.
- 9. Plis Yu.A., Soroko L.M. Usp.Fiz.Nauk, 1972, 107, p.281.
- Kobushkin A.P., Vizireva L. J.Phys.G, Nucl.Phys., 1982, 8, p.893.
- Braun M.A., Tokarev M.V. In: Nucleon-Nucleon and Hadron-Nuclei Interac. at Intermediate Energies, Leningrad, 1986, p.311.
- 12. Perdrisat C.F. et al. Phys.Rev.Lett., 1987, 59, p.2840.

13. Bosted P.E. SLAC-PUB-4386, 1987;

Frankfurt L.L., Strikman M.I. - Phys.Rep., 1981, 76, p.215; Karmanov V.A. - Yad.Fiz., 1981, 34, p.1020.

> Received by Publishing Department on April 15, 1987.